

> EXECUTIVE SUMMARY



ÁRIMA HALF YEAR RESULTS 2019

> EXECUTIVE SUMMARY **DELIVERED AND OUTPERFORMED ON IPO AND ABO TARGETS**

| | IPO TARGETS | CURRENT SITUATION |
|---|---|--|
| 1 | INVESTMENT PERIOD (6 – 9 MONTHS) | \rightarrow 130% of net proceeds raised in IPO and subsequent ABO already invested \rightarrow 7 transactions executed in 7 months |
| 2 | BEST-IN-CLASS TRANSACTION SOURCING | → Disciplined and accretive acquisitions at competitive prices, 17% below market comparable levels → All transactions in line with the investment strategy |
| 3 | FOCUS ON OFFICES | ightarrow $ ightarrow$ 89% exposure to office assets, 11% to logistics |
| 4 | FOCUS PREDOMINANTLY ON MADRID | → 100% exposure to Madrid real estate market → Unique locations across CBD and other well-established business areas |
| 5 | HIGH QUALITY PROPERTIES WITH SIGNIFICANT UPSIDE POTENTIAL | → Well-balanced high-quality portfolio with a strong value creation angle → Good progress on the redevelopment plan and capturing tenant demand → Estimated IRR of current portfolio +250bp above the target TSR |

HIGH ALPHA PLAY

Unique listed player focused predominantely on Madrid offices with a clear value-add strategy

> FXFCUTIVE SUMMARY H1 2019 RESULTS AT A GLANCE

STRONG VALUATION UPLIFT DRIVEN BY **DISCIPLINED AND ACCRETIVE ACQUISITIONS**

- → +14% portfolio valuation growth on acquisition price in 7 months, and +5.8% 6-month LfL1
- → Capital value growth driven by accretive acquisitions at very competitive prices and good progress on redevelopment plan
- \rightarrow GAV of EUR 175.3 million at 30 June 2019²

FINANCIAL PERFORMANCE IN LINE WITH **COMPANY GROWTH**

- \rightarrow EPRA NAV³ per share of EUR 10.8, up +11.7% since IPO and +6.3% over six months
- → Gross rental income for the 6-month period of EUR 1.6 million. Annualised GRI at Jun'19 was EUR 6.2 million
- → Reported net profit of EUR 14.7 million, and EPS of EUR 1.24
- → Gross LTV of 26%, cash in banks and equivalents of EUR 21 million

STEADY INVESTMENT PACE...

- \rightarrow Continued strategic deployment of firepower, with ABO proceeds already fully invested
- → In the quarter, acquisition of 2 high-quality properties acquired in Madrid totalling EUR 49 million, with significant reversionary potential
- → Overall €175m total investment⁴ in a high-quality and wellbalanced portfolio with strong uplift potential, in line with the investment strategy

...DEMONSTRATING OUR VALUE CREATION **CAPABILITIES**

- → **Record new office lettings** with 6,374 sqm negotiated in the quarter⁵ with an average leasing spread of +45%. The scarcity of large class A space is pushing market rents up
- → **Redevelopment pipeline on track:** two schemes in offices (13,627 sqm) currently ongoing, with building permits granted or in process and refurbishment works expected to begin in 2020
- → Ability to buy at attractive €/sqm: average **acquisition price** c.17% below market comparables
- → 6.7% ERV yield post-capex vs 5% market yield

MANAGED OUR CAPITAL STRUCTURE TO FUND **FURTHER GROWTH**

- → Capital increase of 40% of the share capital successfully executed and completed on 8 April 2019
- → Long-term bilateral loan agreements signed for a notional amount of EUR 63.8 million, of which EUR 17 million remain undrawn as of 30th June 2019. 1.7% all-in costs6 for a 7-year weighted average maturity
- → €30m bridge financing signed in February 2019 cancelled

SUSTAINABILITY AND RESPONSIBILITY, A CORE **PART OF OUR BUSINESS**

- → 42% of the portfolio already benefits from world-leading environmental certifications
- \rightarrow Targets set for the remainder of the portfolio: two assets expected LEED GOLD by 2021, and the two most recent acquisitions already under analysis

> INVESTMENT ACTIVITY IN THE QUARTER



> INVESTMENT ACTIVITY GUADALIX, MADRID - ACQUISITION CLOSED IN APR'19

LOCATION
Madrid
2nd ring



2019











ACQUISITION RATIONALE

- \rightarrow Prime logistics warehouse acquired at a very attractive entry point
- → **High yielding** cold storage facility with a **long term lease**
- → Located in San Agustín de Guadalix, in a consolidated industrial estate 30 km north of Madrid (2nd ring), benefitting from **excellent access and communications** to the north of Spain and France
- → The platform was built to comply with the highest standards and is in **excellent condition**
- ightarrow Value creation strategy includes longer term restructuring of the unit's occupation to improve liquidity and mortgageability
- ightarrow Increased demand for this type of specialist facility from institutional investors

LOCAL MAP



> INVESTMENT ACTIVITY RAMÍREZ DE ARELLANO – ACCRETIVE ACQUISITION IN INNER MADRID













Sonae Spain



ACQUISITION RATIONALE

- → Acquisition of a **free-standing prime** office building located in the well-established Avenida de América - Torrelaguna office area in Madrid
- \rightarrow Located in one of the **most active areas for corporate lettings** in Madrid in recent years
- → Highly efficient building with BREEAM "Very Good" sustainability certification and column-free flexible floor plates of over 1,000sqm
- → Acquired at an **attractive entry point and initial yield**
- → Fully occupied with high quality tenant, and strong reversionary potential through re-leasing medium-term

LOCAL MAP



- A AXA
- B BNP
- C Allianz

- D Siemens Gamesa
- **E** SAP
- **E** LaLiga



> ASSET MANAGEMENT



ÁRIMA HALF YEAR RESULTS 2019

C

> ASSET MANAGEMENT LEASING ACTIVITY

STRONG LETTING PERFORMANCE CAPTURING TOP-TIER INSTITUTIONAL TENANTS AND SUBSTANTIAL RENTAL UPLIFTS



LEED

M. MOLINA

100% 3,341 €1.3m +77%OCCUPANCY SQM¹ ADDITIONAL GRI¹ LEASING SPREAD

CRISTALIA

100% 3,033 €0.65m +14% OCCUPANCY SQM¹ ADDITIONAL GRI¹ LEASING SPREAD


- → Two new leases negotiated totalling 6,374 sqm, which would secure additional annual income of ca. €2m
- \rightarrow Average leasing spread of +45%. Pre-lets, historically unusual in Madrid's office market, emphasising the lack of high-quality existing space
- ightarrow Our exceptional redevelopment pipeline expected to deliver similar or better results

> ASSET MANAGEMENT ACTIVE ASSET MANAGEMENT PLAN

ASSET MANAGEMENT TO CAPTURE GRADE A DEMAND, RENTAL UPSIDE AND IMPROVE TENANT EXPERIENCE

- \rightarrow Redevelopment and asset management plan progressing well on track
- → Assets follow different value-add strategies
- → Combination of different strategies leading to a balanced portfolio with significant upside
 - → Refurbishment and redevelopment to improve asset quality and capture additional rent upside in its area of influence
 - → Leasing vacant, re-gearing and maximising occupancy
- → Innovation & technology: focus on efficiency and services

> REDEVELOPMENT & ASSET MANAGEMENT PLAN



> VALUE CREATION STRATEGY



> ASSET MANAGEMENT **ONGOING REDEVELOPMENT PROJECTS**

ACTIVE PROPERTY MANAGEMENT TO CAPTURE GRADE A DEMAND, RENTAL UPSIDE AND IMPROVE TENANT EXPERIENCE



Name: Habana Acq. Date: Dec'18 Location: Madrid CBD GLA: 4,367 sqm

Strategy: Full Refurbishment

Target Quality: Class A & LEED Gold (expected H1 2021)

- \rightarrow Building Permit already granted
- \rightarrow Working drawings (Proyecto de Ejecución) under way and expected to be finalized in September
- \rightarrow Ongoing conversations with existing tenant to shorten lease-terms to accelerate works planning. Refurbishment works now expected to start by Q1 2020

7.0%
ESTIMATED
POST-CAPEX
YOC¹

> ASSET MANAGEMENT **ONGOING REDEVELOPMENT PROJECTS**

ACTIVE PROPERTY MANAGEMENT TO CAPTURE GRADE A DEMAND, RENTAL UPSIDE AND IMPROVE TENANT EXPERIENCE



Name: América Acq. Date: Jan'19 Location: Madrid A2/M30

GLA: 9,391 sqm

Strategy: Partial Refurbishment


Target Quality: Class A & LEED Gold (expected H1 2021)

- → Building Permit being processed by local authorities and expected to be granted in Q3. Working drawings currently ongoing
- \Rightarrow Conversations with existing tenant to accommodate terms and start refurbishment works in Q2 2020

7.4%
ESTIMATED
POST-CAPEX
YOC1

> ASSET MANAGEMENT ONGOING REDEVELOPMENT PROJECTS

ACTIVE PROPERTY MANAGEMENT TO CAPTURE GRADE A DEMAND, RENTAL UPSIDE AND IMPROVE TENANT EXPERIENCE



Name: M. Molina

Acq. Date: Dec'18-Feb'19 Location: Madrid CBD GLA: 4,122 sqm

Strategy: Full Refurbishment

Target Quality: Class A (expected year-end 2019)

- \rightarrow Building permit granted and internal demolition phase of the refurbishment completed
- \rightarrow Refurbishment works began in July 2019, and are expected to end in November 2019
- \rightarrow Fully pre-let² to a world leading coworking player. The asset has been rented with a long-term lease, a +77% leasing spread³ and +28% ahead of the valuers' June'19 ERV

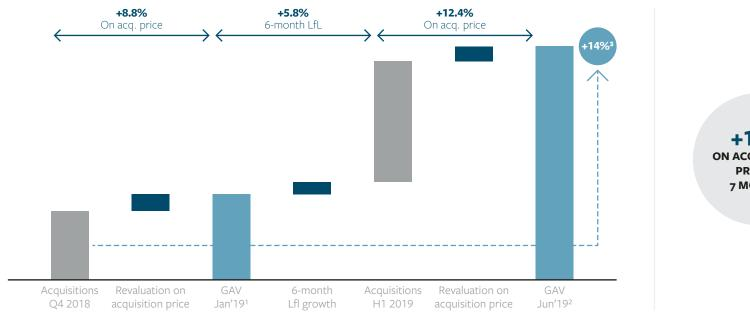
6.2% ESTIMATED POST-CAPEX YOC1

> PORTFOLIO VALUATION



> PORTFOLIO VALUATION GAV GROWTH

STRONG UNDERLYING GROWTH IN ASSET VALUES DRIVEN BY DISCIPLINED AND ACCRETIVE ACQUISITIONS...



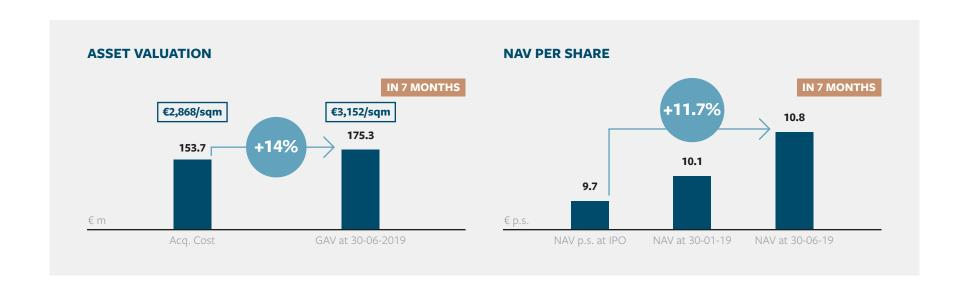


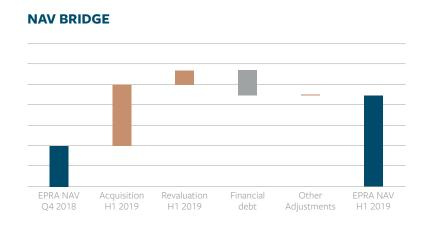
+5.8% 6-MONTH LIKE-FOR-LIKE GROWTH

- → Gross asset value (GAV) of €175m
- ${\color{blue} \rightarrow} \text{ Capital value growth driven by accretive acquisitions at very competitive prices and good progress on redevelopment plan:}$
 - \rightarrow Building Permit and design phases well on track
 - \rightarrow Projects already receiving interest from institutional occupiers, prior to the commencement of the redevelopment works
- \rightarrow Range of valuation comparable assets and active asset management leave ${f room}$ for further revaluation

> PORTFOLIO VALUATION GAV & NAV GROWTH

...ALREADY CRYSTALLIZING IN SHAREHOLDER VALUE...



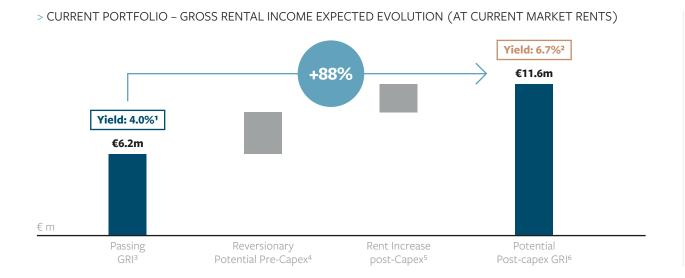


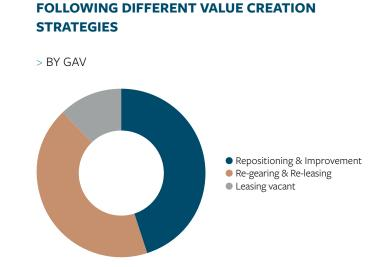
EQUITY PROCEEDS FULLY INVESTED

- → 7 accretive acquisitions successfully closed in 7 months
- \rightarrow +14% **portfolio revaluation** on acquisition price in 7 months
- \rightarrow **+11.7% NAV p.s.** increase since IPO
- \rightarrow 61,130 sqm GLA 100% Madrid
- → EUR 17m capex plan

> PORTFOLIO VALUATION PORTFOLIO UPSIDE POTENTIAL

...AND STILL WITH SIGNIFICANT UPSIDE POTENTIAL AHEAD



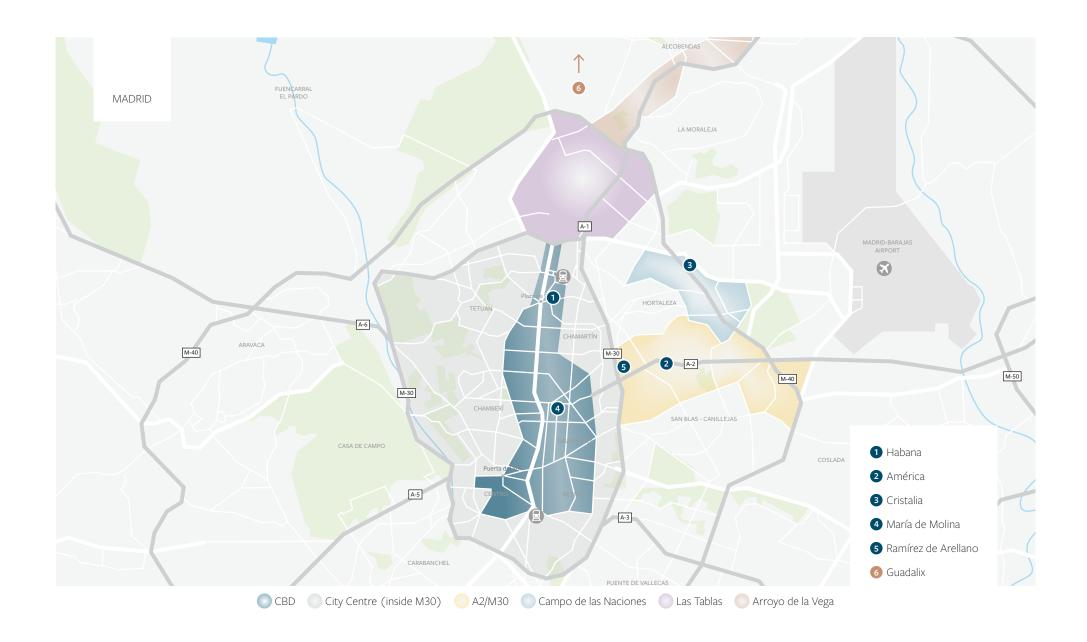


> PORTFOLIO OVERVIEW



19

> PORTFOLIO OVERVIEW ASSET MAP



> PORTFOLIO OVERVIEW PORTFOLIO AT A GLANCE

UNIQUE PROPOSITION WITH CLEAR FOCUS ON MADRID OFFICES BUILT VIA DISCLIPLINED AND ACCRETIVE ACQUISITIONS









Name: Habana

Acq. Date: Dec'18

Location: Madrid CBD



OFFICES



Name: Cristalia Acq. Date: Jan'19 Location: Madrid CDN Strategy: Partial Refurbishment

OFFICES



- → Office building located in Madrid Prime CBD
 - → Complex transaction, with a multi-owner structure

Name: M. Molina

Acq. Date: Dec'18-Feb'19

Strategy: Single Onwership

Location: Madrid CBD

→ Significant reversionary potential through asset repositioning

OFFICES



Name: Ramírez de Arellano Acq. Date: Jun'19 Location: Inner Madrid (M30)

Strategy: Re-leasing

- → Free-standing office building located in Avenida de América -Torrelaguna sub-market
- \rightarrow Highly efficient BREEAM "Very Good" building
- \rightarrow Fully leased with substantial rental upside potential medium-term



Name: Guadalix Acq. Date: Apr'19 Location: Madrid (2nd ring) Strategy: Re-gearing

- → Logistics warehouse located in San Agustín de Guadalix, Madrid
- → High yielding facility with a long term lease, acquired well below replacement cost
- → Substantial upside potential through longer-term re-gearing

Strategy: Full Refurbishment → Free-standing office building

- located in Madrid Prime CBD
- → Acquired ca 40% below comparable market transactions
- → Significant reversionary potential through a full redevelopment
- → Institutional office building located in Madrid A2/M30 sub-market

Name: América

Acq. Date: Jan'19

Location: Madrid A2/M30

- \rightarrow ca 75% occupied, with leases ending in the short term
- → Significant reversionary potential through asset repositioning and re-leasing
- → Highly efficient LEED Gold office building located in Campo de las Naciones Madrid sub-market
- \rightarrow ca 70% leased to a world leading insurance company
- → Substantial rental upside potential in the short/medium term

Notes: (1) Based on the external independent valuation carried out by CBRE at 30 June 2019

> PORTFOLIO OVERVIEW PORTFOLIO BREAKDOWN AT 30 JUNE 2019

> INVESTMENT PROPERTIES1

| EUR m. unless specified | Assets (#) | GLA (sqm) | Parking (slots) ² | Acq Price (EURm) | Acq Cost (EURm) | Acq Price (€/sqm)³ | GAV⁴ (EURm) | Occupancy rate ⁵ | Annualised GRI ⁶ (€′000) | Annualised NRI (€′000) | Gross yield ⁷ | EPRA NIY ⁸ |
|----------------------------|------------|--------------|------------------------------|---------------------|--------------------|-----------------------|----------------|--------------------------------|--|---------------------------|--------------------------|-----------------------|
| Offices | 5 | 35,436 | 571 | 137 | 141 | 3,543 | 153 | 73% | 4,633 | 4,097 | 3.4% | 2.6% |
| Madrid | 5 | 35,436 | 571 | 137 | 141 | 3,543 | 153 | 73% | 4,633 | 4,097 | 3.4% | 2.6% |
| CBD | 2 | 8,358 | 66 | 42 | 43 | 4,800 | 51 | 58% | 648 | 492 | 1.5% | 0.9% |
| Inner Madrid (M30) | 1 | 6,759 | 110 | 32 | 33 | 4,233 | 33 | 100% | 1,456 | 1,456 | 4.5% | 4.3% |
| Greater Madrid | 2 | 20,319 | 395 | 63 | 65 | 2,797 | 69 | 70% | 2,528 | 2,149 | 4.0% | 3.1% |
| Logistics | 1 | 25,694 | 0 | 16 | 17 | 638 | 22 | 100% | 1,542 | 1,487 | 9.4% | 6.7% |
| Madrid | 1 | 25,694 | 0 | 16 | 17 | 638 | 22 | 100% | 1,542 | 1,487 | 9.4% | 6.7% |
| Total Portfolio | 6 | 61,13 | 571 | 154 | 158 | 2,322 | 175 | 84% | 6,175 | 5,584 | 4.0% | 3.1% |

- \rightarrow Árima's portfolio YTD comprises 6 properties with a total GLA of 61,130 sqm
- \rightarrow Total volume invested (acquisition price) stands at EUR 154 million, with a gross asset value (GAV) of EUR 175 million 4
- \rightarrow In line with the company's strategy set out in the IPO, the portfolio breakdown stands at 89% offices and 11% logistics platforms, all in Madrid

Notes: (1) As per EPRA recommendations, investment properties comprise rented or under commercialisation properties, excluding redevelopments. Planned portfolio redevelopments still considered investment properties during the project definition phase (2) Includes underground parking slots only; other types such as overground slots or moto slots are not included in this figure (3) Adjusted for parking (4) Based on the external independent valuation carried out by CBRE at 30th June 2019 (5) New office lettings under Head of Terms as of 30th June 2019, therefore not yet reflected on the occupancy rate. Leasing contracts to be finalised in H2 2019 (6) Topped-up passing rental income (7) Based on topped-up annualized GRI divided by GAV (8) As per EPRA recommendations, annualised net rental income divided by the market value of the property

> PIPELINE

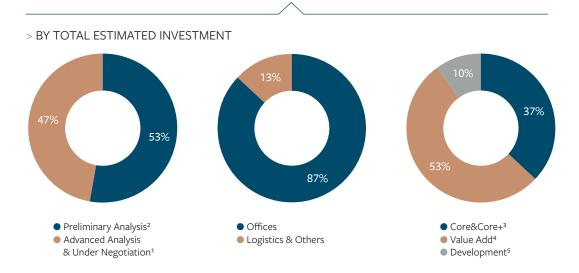




> PIPELINE

HIGH-QUALITY PIPELINE IN LINE WITH VALUE CREATION STRATEGY

c. €1.2bn CURRENT PIPELINE



- → Current **pipeline** mainly comprised of **Madrid offices**
- → c.€550m in advanced analysis and c.€600m in preliminary analysis phase
- → **Average annual "hit ratio"** of total pipeline execution at Axiare was c.1/3
- \rightarrow Pipeline IRR⁶ in the range of 10% to 25%
- \rightarrow **Pipeline YoC**⁷ in the range of 6% to 12%

> FINANCIAL RESULTS



> FINANCIAL RESULTS

€14.7 MILLION OF NET PROFIT, WITH THE PORTFOLIO STILL BEING BUILT UP AND **REPOSITIONINGS IN EARLY PHASE**

> KEY BALANCE SHEET ITEMS

| €'000 unless specified | 30/06/2019 |
|--------------------------------------|------------|
| Gross Asset Value (GAV) ¹ | 175,300 |
| Gross Debt | 45,863 |
| Cash & Equivalents | 21,391 |
| Net Debt | 24,472 |
| Gross LTV | 26.2% |
| Net LTV | 14.0% |
| EPRA NAV | 150,370 |
| EPRA NAV p.s. (€ p.s.) | 10.8 |
| | |


> KEY INCOME STATEMENT METRICS

| €'000 unless specified | 30/06/2019 |
|---------------------------|------------|
| Gross Rental Income (GRI) | 1,602 |
| Net Rental Income (NRI) | 1,438 |
| Operating Income (EBITDA) | (13) |
| EBIT | 14,983 |
| Net profit | 14,735 |
| EPS (€ p.s.) | 1.24 |

- → Portfolio assets Cristalia, América, additional M Molina, Guadalix and Ramírez de Arellano not contributing in full to Arima's H1 2019 P&L, as they were acquired during the period. Thus, Arima's H1 2019 P&L does not reflect the real operating income of the company's current portfolio of assets
- ightarrow Expected revaluation of the assets through smart capex and active property management

GOOD PROGRESS TO ENHANCE THE CAPITAL STRUCTURE TO FUND FURTHER GROWTH

- → Capital increase of 40% of the share capital successfully executed and completed on 8 April 2019, and already fully invested
- → Long-term bilateral loan agreements signed for a notional amount of EUR 63.8 million, of which EUR 17 million remain undrawn as of 30th June 2019. The €30m bridge financing signed in February 2019 has been cancelled
- ightarrow 1.7% all-in costs for a 7-year weighted average maturity
- → The Company intends to continue exploring raising new equity, subject to shareholders' approval and market conditions, to continue funding the growth of its business





> SUSTAINABILITY & CORPORATE RESPONSIBILITY



> SUSTAINABILITY & CORPORATE RESPONSIBILITY

SUSTAINABILITY

- \Rightarrow Árima is committed to designing and managing our buildings in the most sustainable means possible
- \rightarrow By the same token, our tenants are increasingly focused on a sustainable and healthy working environment for their employees
- \rightarrow Our goal is to satisfy these requirements while also playing our own part in the struggle against climate change
- \rightarrow 42% of the portfolio already benefits from world-leading environmental certifications, and we aim at achieving similar sustainability certifications for the remainder of the portfolio where practicably possible

> ROADMAP TO PORTFOLIO LEED/BREEAM CERTIFICATION


| Asset | CertificacionType | Status | Expected Certification Date | |
|------------------------|-------------------|------------------|-----------------------------|------------------------|
| Cristalia | LEED Core & Shell | LEED GOLD | Certified | |
| Ramírez de Arellano | Breeam In-Use | BREEAM Very Good | Certified | |
| Habana | LEED Core & Shell | LEED GOLD | H1 2021 | 42% |
| América | LEED Core & Shell | LEED GOLD | H1 2021 | CERTIFIED ³ |
| M. Molina ¹ | LEED | Under Analysis | Under Analysis | |
| Guadalix ² | LEED/BREEAM | Under Analysis | UnderAnalysis | |

CORPORATE RESPONSIBILITY

- ightarrow The only rental property portfolio company in Spain accredited by the Royal Institution of Chartered Surveyors (RICS), the world's leading body for professional and ethical standards in the real estate and construction sector
- ightarrow With over 70% of Árima's management team RICS-accredited, the team has demonstrated the steadfast commitment to excellence, transparency and professional integrity towards the market and our main stakeholders, incorporating the international RICS regulatory framework and corporate code of conduct into the management model









> APPENDIX





> APPENDIX H1 2019 FINANCIALS

> CONSOLIDATED INCOME STATEMENT (IFRS)

| € 000 (unless otherwise specified) | 30/06/2019 |
|------------------------------------|------------|
| Gross Rental Income (GRI) | 1,602 |
| Non-reimbursable property expenses | (164) |
| Net Rental Income (NRI) | 1,438 |
| Overheads | (1,451) |
| Operating Income (EBITDA) | (13) |
| Amortization & Provisions | (4) |
| Change in fair value of assets | 15,033 |
| Other income and expenses | (33) |
| EBIT | 14,983 |
| Net financial charges | (248) |
| Tax | - |
| Net profit | 14,735 |
| Reported EPS (€ p.s.) | 1.24 |
| Average no. of shares outstanding | 11,928,952 |

> CONSOLIDATED BALANCE SHEET

| € 000 (unless otherwise specified) | 30/06/2019 |
|---|------------|
| Non Current Assets | 176,434 |
| Property plant & equipment | 67 |
| Investment property | 175,300 |
| Long-term financial investments | 1,067 |
| Current assets | 23,192 |
| Trade and other receivables | 1,603 |
| Prepayments and accrued income | 198 |
| Cash & cash equivalents | 21,391 |
| Equity | 149,542 |
| Share Capital | 140,063 |
| Reserves | (3,934) |
| Treasury shares | (494) |
| Retained earnings | 14,735 |
| Liabilities | 50,084 |
| Non-current liabilities | 47,777 |
| Financial debt | 45,783 |
| Financial derivatives | 828 |
| Other | 1,166 |
| Current liabilities | 2,307 |
| Financial debt | 80 |
| Trade & other payables | 2,227 |
| Number of shares outstanding, end of period | 13,954,102 |

> DISCLAIMER

This document has been prepared by Árima real estate socimi, S.A. (the "Company") for information purposes only and it is not a regulated information or information which has been subject to prior registration or control by the Spanish Securities Market Commission. This document is neither a prospectus nor implies a bid or recommendation for investment

This document includes summarized audited and non-audited information. The financial and operational information, as well as the data on the acquisitions which have been carried out, included in the presentation, corresponds to the internal recordings and accounting of the Company. Such information may have been subject to audit, limited review or any other control by an auditor or an independent third party. Therefore, this information may be modified or amended in the future.

The information contained herein has been obtained from sources that Árima considers reliable, but Árima does not represent or warrant that the information is complete or accurate, in particular with respect to data provided by third parties.

Neither the Company nor its legal advisors and representatives assure the completeness, impartiality or accuracy of the information or opinions included herein. In addition, they do not assume responsibilities of any kind, whether for misconduct or negligence, with regard to damages or loss that may derive from the use of this document or its contents. The internal analysis have not been subject to independent verification. This document may include forward-looking representations or statements on purposes, expectations or forecasts of the Company or its management up to the date of release of this document. Said forward-looking representations and statements or forecasts are mere value judgments of the Company and do not imply undertakings of future performance. Additionally, they are subject to risks, uncertainties and other factors, which were unknown or not taken into account by the time this document was produced and released and which may cause such actual results, performance or achievements, to be materially different from those expressed or implied by these forward-looking statements.

Under no circumstances the Company undertakes to update or release the review of the information included herein or provide additional information. Neither the Company nor any of its legal advisors or representatives assume any kind of responsibility for any possible deviations that may suffer the forwardlooking estimates, forecasts or projections used herein. This document discloses neither all risks nor other material issues regarding the investment on the shares of the Company. The information included in this presentation is subject to, and should be understood together with, all publicly available information. Any person acquiring shares of the Company shall do so on their own risk and judgment over the merits and suitability of the shares of the Company, after having received professional advisory or of any other kind that may be needed or appropriate but not only on the grounds of this presentation. By delivering this presentation, the Company is not providing any advisory, purchase or sale recommendation, or any other instrument of negotiation over the shares or any other securities or financial instrument of the Company. This document does not constitute an offer, bid or invitation to acquire or subscribe shares, in accordance with the provisions of article 30.bis of Law 24/1998, of July 28th, on the Securities Market, and/or the

Royal Decree 1310/2005, of November 4th and their implementing regulations. Furthermore, this document does not imply any purchase or sale bid or offer for the exchange of securities or a request for the vote or authorization in any other jurisdiction The delivery of this document within other jurisdictions may be forbidden. Consequently, recipients of this document or those persons receiving a copy thereof shall become responsible for being aware of, and comply with, such restrictions.

By accepting this document you are accepting the foregoing restrictions and warnings.

All the foregoing shall be taking into account with regard to those persons or entities which have to take decisions or issue opinions relating to the securities issued by the Company. All such persons or entities are invited to consult all public documents and information of the Company registered within the Spanish Securities Market Commission.

Neither the Company nor any of its advisors or representatives assumes any kind of responsibility for any damages or losses derived from any use of this document or its contents.



